Theory of Music Grade 2 November 2007

TRINITY GUILDHALL

Your full name (as on appointment slip). Please use BLOCK CAPITALS.

Your signature

Registration number

Centre

Instructions to Candidates

- 1. The time allowed for answering this paper is two (2) hours.
- 2. Fill in your name and the registration number printed on your appointment slip in the appropriate spaces on this paper, and on any other sheets that you use.
- 3. Do not open this paper until you are told to do so.
- 4. This paper contains seven (7) sections and you should answer all of them.
- 5. Read each question carefully before answering it. Your answers must be written legibly in the spaces provided.
- 6. You are reminded that you are bound by the regulations for written examinations displayed at the examination centre and listed on page 5 of the current edition of the written examinations syllabus. In particular, you are reminded that you are not allowed to bring books, music or papers into the examination room. Bags must be left at the back of the room under the supervision of the invigilator.
- 7. If you leave the examination room you will not be allowed to return.

Examiner's use only:					
1					
2					
3					
4					
5					
6					
7					
Total					

Grade 2

	Boxes for
	examiner's
_	use only

Section 1 (10 marks)

Put a tick (\checkmark) in the box next to the correct answer.

Exa	imple				
	Name this note:				
			Α 🗌	D 🗌	c⊠
This	shows that you think C is the correct a	nswer.			
1.1	Name this note:				
	#		G natural 🗌	B# 🗌 G	₩□ □
1.2	What does the 2 mean in this time sig	inature?			
			count i	crotchet bea n minim bea beats in a ba	ts 🗌 📄
1.3	What type of rest is this?				
	7	Quaver rest \Box	Crotchet rest 🗌	Minim re	st 🗆 📗
1.4	Add the total number of crotchet bea	ts of silence in these re	sts.		
	9 [:] c		6 🗌	7 🗌	5 🗆 🗌
1.5	Which metronome marking shows the	e slowest beat per minu	te?		
			J = 112 J = 6	8 = J = 8	34

Nove	mber 2007 (C) Grade 2	
Put a	a tick (\checkmark) in the box next to the correct answer.	Boxes for examiner's use only
1.6	The relative major of D minor is: G major G major C major C major	
1.7	The correct label for the following scale is:	
1.8	Which chord symbol fits above this tonic triad? Image: Second symbol fits above this tonic triad? Image: Comparison of the symbol fits above this tonic triad? Image: Comparison of the symbol fits above this tonic triad? Image: Comparison of the symbol fits above this tonic triad? Image: Comparison of the symbol fits above this tonic triad? Image: Comparison of the symbol fits above this tonic triad? Image: Comparison of the symbol fits above this tonic triad? Image: Comparison of the symbol fits above this tonic triad? Image: Comparison of the symbol fits above this tonic triad? Image: Comparison of the symbol fits above this tonic triad? Image: Comparison of the symbol fits above this tonic triad? Image: Comparison of the symbol fits above this tonic triad? Image: Comparison of the symbol fits above this tonic triad? Image: Comparison of the symbol fits above th	
1.9	Name this interval: Perfect 4th Major 3rd Minor 3rd	
1.10	The following is: D minor tonic triad in first inversion G major tonic triad in first inversion G major tonic triad in root position	

Grade 2

Boxes for examiner's use only

Section 2 (20 marks)

2.1 Write a one-octave F major scale in minims going down. Use a key signature.




Using crotchets, write a broken chord using E minor tonic triad (going up).Use patterns of three notes each time. Finish on the first E above the stave.




Section 3 (10 marks)

3.1 The following music contains five different mistakes. Write it out correctly.

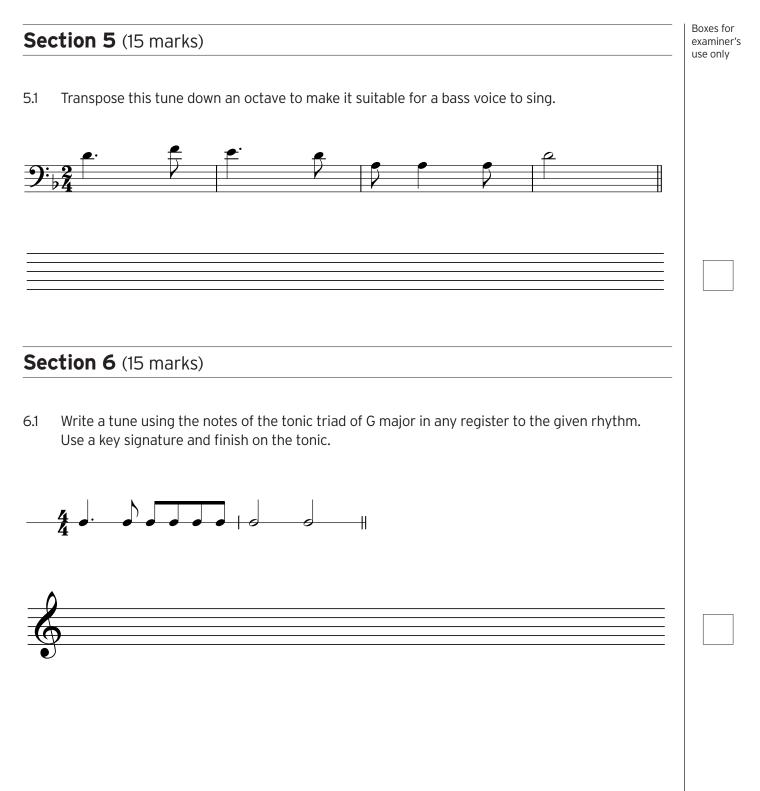


Section 4 (10 marks)

4.1 Here is a section of a tune. Make a sequence by repeating it twice, beginning one note lower each time.



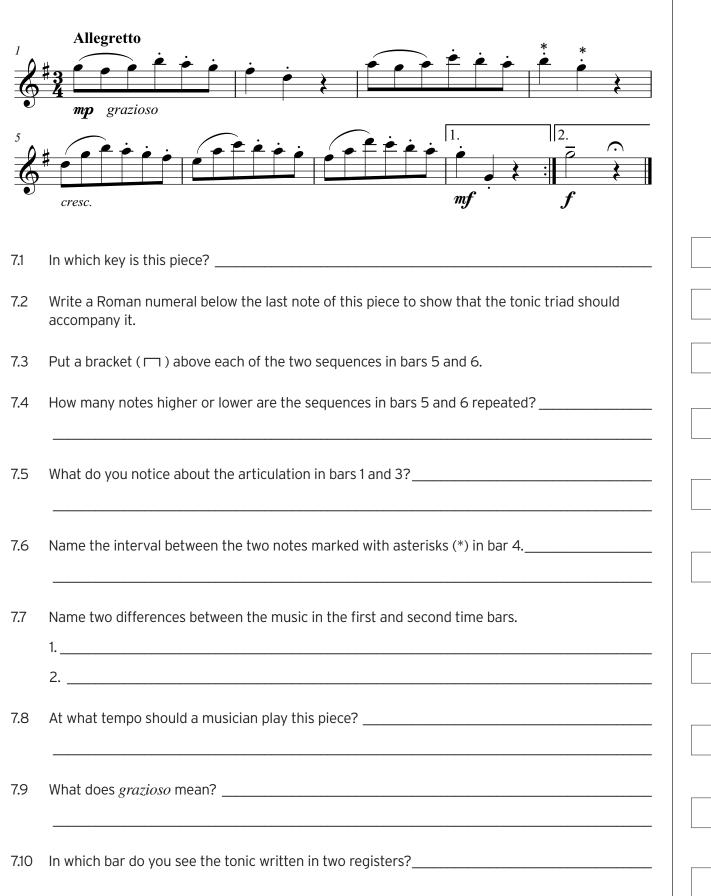
Grade 2



Please turn over for Section 7.

Section 7 (20 marks)

Look at the following piece and answer the questions below.



Boxes for examiner's use only